# The report was prepared by Dom Maklerski BDM at the request of the WSE as part of the Exchange's Analytical Coverage Support Programme

			2021	2022	2023	
Price [PLN]	64,4	P/E adj.	-	6,7	15,9	<u>Analyst</u> Krzysztof Tkocz
MC [mln PLN]	1 130	EV/EBITDA MSSF 16	12,1	5,2	5,9	krzysztof.tkocz@bdm.p tel.: (+48) 516 086 705
		EV/EBIT MSSF 16	-	10,2	14,4	
		P/BV	12,7	7,0	3,2	

# Last recommendation BDM: BUY with target price 59,8 PLN/share (2023/08/29) LINK

**BDM Comment:** The company's results for Q1'24 turned out to be lower than our expectations and the consensus, which we perceive negatively. The difference compared to our forecasts is mainly due to a higher number of fleet inspections performed during the first quarter (last year spread over three quarters vs two in the low season of 2023/24), higher fuel costs, and significant losses from the settlement of entities accounted for using the equity method. However, we would like to point out that the most important period for this year's results will, as usual, be the high season, meaning the results for 2-3Q'24.

In the report, the company informs about delays in the delivery of contracted aircraft (which were supposed to appear in May), which are currently expected to be ready and approved for flying before the peak of high season. We warned about the potential materialization of such a risk in our recent forecasts. However, we hope that during Monday's conference, the management will dispel our concerns in this regard, and most of the ordered aircraft will be delivered to the company still in June'24, thus Enter will not have to resort to expensive wet-lease aircraft rental.

# Q1'24 results [min PLN]

	1Q'23	1Q'24	change y/y	1Q'24F BDM	dev.	1Q'24F cons.	dev.
Sales	313,8	392,9	25,2%	395,2	-0,6%	391,4	0,4%
Air services	301,9	375,5	24,4%	380,3	-1,3%	-	-
On-board sales	11,9	17,4	46,7%	14,9	16,7%	-	-
Gross profit	-3,5	-12,4	-	-1,4	-	-	-
Air services	-7,2	-19,0	-	-6,1	-	-	-
On-board sales	3,7	6,6	75,4%	4,7	39,7%	-	-
EBITDA	40,5	35,1	-13,3%	42,9	-18,2%	-	-
EBIT	-13,2	-25,9	-	-15,3	-	-17,8	-
Profit before tax	-17,0	-75,3	-	-32,9	-	-	-
Net profit	-40,3	-64,3	-	-43,2	-	-38,5	-
Net profit adj.*	-16,5	-47,7	-	-25,7	-		-
Gross margin	-1,1%	-3,2%		-0,4%		-	
EBITDA margin	12,9%	8,9%		10,8%		-	
EBIT margin	-4,2%	-6,6%		-3,9%		-4,5%	
Net margin	-5,2%	-16,4%		-10,9%		-9,8%	
Net margin adj.*	-13,0%	-12,1%		-6,5%		-	

Source: BDM S.A., company; \*-adj. of the impact of exchange differences from the balance sheet valuation

- In Q1'24, the group generated PLN 392,9 million in revenue, which means an increase of approx. 25,2% y/y.
- In the area of airline services, the company generated turnover of PLN 375,5 million (+24,4% y/y with an increase in air operations = 38% y/y the difference is due to lower fuel prices and the strengthening of PLN against USD) and PLN 17,4 million (+46,7% y/y) in on-board sales.
- Domestic revenue accounted for 91,7% of total airline services (+46,3% y/y) = PLN 344,3 million, while international revenue accounted for 8,3% = PLN 31,2 million (-53,2% y/y).
- In Q1'24, cost of sales increased by 27,8% y/y to PLN 405,3 million, with the main factor contributing to the higher level
  of costs compared to the same period last year being the increase in the cost of materials and energy (+30,3% to the level
  of PLN 172,4 million) as well as external services (+30,5% to PLN 151,4 million), which is primarily related to the higher
  number of flight operations performer and conducted inspections of the fleet.
- The cost of external services in relation to airline services amounted to 40,3% and increased y/y and decreased q/q (38,4% in Q1'23; 43,7% in Q4'23), which surprised us negatively (we expected less dynamic growth y/y). The cost of materials and energy in relation to airline services revenue amounted to 45,9% vs. 43,8% in Q1'23 and also exceeded our assumptions.
- Additionally, salaries significantly increased y/y by 57,6% to PLN 15,6 million. The number of employees grew by 7,0% q/q to 644 people.
- Due to the addition of new machines, depreciation increased (+13,6% y/y) to PLN 61,0 million.
- The gross result on the sale of the company amounted to PLN -12,4 million (vs -3,5 mln PLN w 1Q'23).
- At the EBITDA level, Enter Air reported a profit of PLN 35,1 million (-13,3% r/r) which was lower than our expectations.

This report has been prepared in compliance with Regulation (EU) No. 596/2014 of the European Parliament and of the Council of 16 April 2014 (on market abuse), Commission Delegated Regulation (EU) 2016/958 and Commission Delegated Regulation (EU) 2017/555. Detailed contents of legal notes is located on the last page of this report. The report has been prepared and made available for distribution by BDM. GPW shall be a copyright holder to this report from the date of its publication. The report can be published and made available without limitation by GPW through any mass communication media as decided by GPW.

This document is a summary of a full version of the report prepared in Polish. In case of any disputes the Polish version shall prevail.



ANALYST COMMENT – ENTER AIR Q1'24 RESULTS

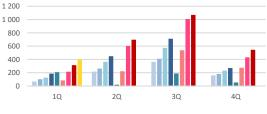
- 2024/05/31, 14:30 CEST
- The company's financial balance amounted to PLN -33,6 million (PLN -16,6 million of which were exchange differences from the balance sheet valuation vs PLN -17.5 million BDM). Interest costs from financial leases increased year-on-year by 44,3% to 16,6 million PLN.
- The result was reduced by a gain from the settlement of entities accounted for using the equity method (-PLN 16.9 million of which PLN -7.1 million relates to the decrease in the valuation of Chair Airlines AG, and -PLN 9.7 million to Fly4) which is a big disappointment for us.
- In the discussed period, the company generated a adj. net result of PLN -47,7 million (vs -16,5 mln PLN w 1Q'23).
- In the discussed period, cash flow from operating activities amounted to PLN -12,2 million (vs. PLN -22,3 million a year ago), investment CF = PLN -22,6 million (CAPEX = PLN 5,0 mln, purchase of shares in associated companies = PLN 17,6 mln), and financial CF = PLN -37,7 million (of which 54,1 million PLN pertains to lease liability payments). At the end of March 2024, the group had PLN 203,1 million in cash and other financial assets (PLN -72,5 million q/q).
- Net debt increased q/q by PLN 75.6 million to PLN 1,387.8 million.
- In the summer 2024 season, planned operations will use 43 aircraft (31 own machines, 4 wet-lights, 4 Chair Airlines planes and 4 Fly4 planes).
- Despite delivery delays, most of the new machines are expected to be ready and ready for flying before the peak of high season.
- Results conference June 3, 2024 at 2:00 p.m.

<b>Results</b> in	nrevious o	warters	[min PI N]	
Nesuits III	previous	uaiteis		

	1Q'20	2Q'20	3Q'20	4Q'20	1Q'21	2Q'21	3Q'21	4Q'21	1Q'22	2Q'22	3Q'22	4Q'22	1Q'23	2Q'23	3Q'23	4Q'23	1Q'24
Sales	207,1	20,6	189,3	53,6	85,0	222,7	536,9	275,7	215,1	602,6	1 006,1	431,9	313,8	697,7	1 070,6	543,9	392,9
Air services	199,9	20,4	183,1	49,9	80,7	212,5	515,2	261,6	206,8	587,2	981,5	412,0	301,9	676,3	1 042,9	525,5	375,5
On-board sales	7,3	0,1	6,2	3,6	4,3	10,2	21,6	14,2	8,4	15,4	24,6	19,9	11,9	21,4	27,6	18,5	17,4
Gross profit	9,5	-83,2	27,2	-77,9	-60,2	-6,0	155,5	-37,2	-22,2	68,7	164,0	5,6	-3,5	89,9	142,3	-7,1	-12,4
Air services	7,7	-82,9	26,5	-79,1	-61,0	-8,5	150,8	-40,3	-24,2	68,4	158,7	-1,6	-7,2	84,5	133,2	-11,3	-19,0
On-board sales	1,8	-0,3	0,8	1,1	0,9	2,5	4,7	3,0	2,0	0,4	5,1	7,2	3,7	5,4	8,3	4,2	6,6
EBITDA MSSF 16	45,4	-44,6	50,2	-27,2	-17,7	44,9	206,1	-24,5	18,1	112,5	266,6	45,4	40,5	134,6	192,8	37,2	35,1
EBIT MSSF 16	2,1	-90,0	11,9	-74,5	-67,5	-8,4	146,5	-84,7	-36,2	58,6	211,7	-8,5	-13,2	75,6	128,6	-24,9	-25,9
Profit before tax	-94,7	-66,0	32,9	-60,2	-142,1	25,4	92,5	-116,9	-82,2	-38,5	113,9	84,0	-17,0	109,6	68,1	79,9	-75,3
Net profit	-77,0	-56,0	34,9	-56,0	-116,3	19,5	75,6	-96,0	-68,7	-31,0	104,0	67,9	-16,5	90,0	56,9	66,0	-64,3
Gross margin	4,6%	-404,8%	14,4%	-145,5%	-70,8%	-2,7%	29,0%	-13,5%	-10,3%	11,4%	16,3%	1,3%	-1,1%	12,9%	13,3%	-1,3%	-3,2%
EBITDA MSSF 16 margin	21,9%	-216,8%	26,5%	-50,7%	-20,8%	20,2%	38,4%	-8,9%	8,4%	18,7%	26,5%	10,5%	12,9%	19,3%	18,0%	6,8%	8,9%
EBIT MSSF 16 margin	1,0%	-437,6%	6,3%	-139,1%	-79,4%	-3,8%	27,3%	-30,7%	-16,8%	9,7%	21,0%	-2,0%	-4,2%	10,8%	12,0%	-4,6%	-6,6%
Net margin	-37,2%	-272,4%	18,5%	-104,6%	-136,8%	8,8%	14,1%	-34,8%	-31,9%	-5,2%	10,3%	15,7%	-5,2%	12,9%	5,3%	12,1%	-16,4%

Źródło: BDM S.A., company

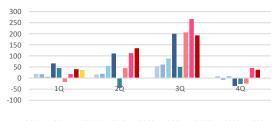
# Quarterly sales [mln PLN]



■ 2016 ■ 2017 ■ 2018 ■ 2019 ■ 2020 ■ 2021 ■ 2022 ■ 2023 ■ 2024

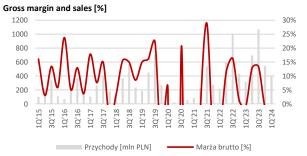
Źródło: Dom Maklerski BDM S.A., company

#### Quarterly EBITDA [mln PLN]\*



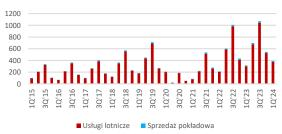
■ 2016 ■ 2017 ■ 2018 ■ 2019 ■ 2020 ■ 2021 ■ 2022 ■ 2023 ■ 2024

Źródło: Dom Maklerski BDM S.A., company; \*according to IFRS 16 from '19



Źródło: Dom Maklerski BDM S.A., company





Źródło: Dom Maklerski BDM S.A., company



# ANALYST COMMENT – ENTER AIR Q1'24 RESULTS

2024/05/31, 14:30 CEST

### **RESEARCH DEPARTMENT:**

# Maciej Bobrowski

Director tel. (032) 208 14 12 e-mail: maciej.bobrowski@bdm.pl strategy, industry, media/entertainment, TMT

# Krzysztof Pado

Deputy Director Investment Adviser tel. (032) 208 14 35 e-mail: krzysztof.pado@bdm.pl oil&gas, construction, building materials, real estate

#### Krzysztof Tkocz

Analyst tel. (032) 208 14 38 e-mail: krzysztof.tkocz@bdm.pl gaming

#### Anna Tobiasz

Junior analyst Investment Adviser tel. (032) 208 14 35 e-mail: anna.tobiasz@bdm.pl

## Explanations of terminology:

EBIT - earnings before interest and tax  $\mathsf{EBITDA}-\mathsf{earnings}$  before interest, taxes, depreciation, and amortization Net debt - interest bearing debt minus cash and equivalents WACC - weighted average cost of capital CAGR - cumulative average annual growth EPS - earnings per share DPS - dividend per share CEPS - net profit plus depreciation per share EV - market capitalization plus interest bearing debt minus cash and equivalents EV/S – market capitalization / sales EV/EBITDA – EV / sales P/EBIT – market capitalization / EBIT MC/S - market capitalization / sales P/E — market capitalization / net profit P/BV — market capitalization / book value P/CE - market capitalization / net profit plus depreciation ROE – net profit / equity ROA - net income / assets Gross margin - gross profit on sales / sales EBITDA margin – EBITDA / sales EBIT margin – EBIT / sales Net margin - net profit / sales

#### Explanation of ratings:

Buy – we believe that the security will reach the target price in the recommended period, which significantly exceeds the current market price (at least + 15%);

Accumulate – we believe that the security will reach the target price in the recommended period, which exceeds the current market price (in the range of +5 to + 14.99%);

Hold – we believe that a security in the recommended period will fluctuate around the target price, which is close to the current market price (in the range from -4.99% to + 4.99%);

Reduce – we believe that the security will reach the target price in the recommended period, which is lower than the market price (range of decline from 5% to 14.99%);

Sell – we believe that a security in the recommended period will reach the target price, which is significantly lower than the market price (suggested erosion of the value exceeds 15%).

Target price — the theoretical price which, in our opinion, should reach a security in the recommended period; This price is the result of the company's value (eg based on DCF, comparative and other valuations), market conditions and the industry as well as other factors subjectively considered by the analyst.

Recommendations made by BDM are binding for 12 months from the issue date or until the target level is reached, unless they are updated during this period of time.

# INSTITUTIONAL SALES DEPARTMENT:

Leszek Mackiewicz Director tel. (022) 62-20-848 e-mail: leszek.mackiewicz@bdm.pl

Piotr Dedecjus tel. (022) 62-20-100 e-mail: piotr.dedecjus@bdm.pl

Maciej Fink-Finowicki tel. (022) 62-20-855 e-mail: maciej.fink-finowicki@bdm.pl

Piotr Komorowski tel. (022) 62-20-851 e-mail: piotr.komorowski@bdm.pl

Tomasz Grzeszczyk tel. (022) 62-20-854 e-mail: tomasz.grzeszczyk@bdm.pl

#### Ratings and price targets history:

rating	price target	previous rating	previous target price	report date	report date (hour)	price	WIG
Buy	59,8	Accumulate	52,3	29.08.2023*	08:30 CEST	43,5	68 722
Accumulate	52,3	Accumulate	24,0	23.05.2023*	11:55 CEST	46,2	65 734
Accumulate	24,0	Accumulate	25,3	26.10.2022*	11:10 CET	21,5	48 263
Accumulate	25,3	Buy**	41,6	11.07.2022*	08:00 CET	22,9	54 611
Buy**	41,6	Hold	41,8	07.10.2021*	07:00 CEST	32,5	71 789
Hold**	41,8	Buy	28,3	13.05.2021*	07:00 CEST	41,2	62 214
Buy**	28,3	Accumulate	37,1	22.10.2020*	07:00 CEST	20,2	47 912
Accumulate**	37,1	Buy	52,2	12.06.2020*	08:00 CEST	33,6	51 487
Buy**	52,2	Buy	48,4	11.12.2019*	10:40 CEST	44,4	55 530
Buy**	48,4	Accumulate	41,0	09.10.2019*	14:35 CEST	37,5	56 233
Accumulate**	41,0			26.07.2019*	13:57 CEST	36,2	60 151

Distribution of BDM's recommendations in	
Q2′24*:	

#### , distribution of BDM's recommendations for the companies which BDM has supplied with investment banking services within the last

	number	%	number	%
Buy	7	54%	0	0%
Accumulate	3	23%	0	0%
Hold	3	23%	0	0%
Reduce	0	0%	0	0%
Sell	0	0%	0	0%

\* detailed list of all analytical reports (recommendations) published by BDM during the last 12 months is included at <u>https://www.bdm.pl/analizy-i-informacje/analizy/historia-rekomendacji</u>



# ANALYST COMMENT - ENTER AIR O1'24 RESULTS

2024/05/31, 14:30 CEST

#### A Legal note:

This report (hereinafter also referred to as an analysis, a document) has been prepared in compliance with Regulation (EU) No. 596/2014 of the European Parliament and of the Council of 16 April 2014 (on market abuse), Commission Delegated Regulation (EU) 2016/958 and Commission Delegated Regulation (EU) 2017/565. The report constitutes an investment research within the meaning of art. 36 §1 of Commission Delegated Regulation (EU) 2017/565.

The report has been prepared by Dom Maklerski BDM S.A. (hereinafter BDM S.A.) within the Exchange Analytical Coverage Support Programme (https://www.gpw.pl/gpwpa). BDM S.A. is a party to the "Agreement on the provision of analytical report services" concluded with the Warsaw Stock Exchange Company ("GPW"), on the basis of which BDM provides services of analytical coverage of the Issuer for the term of the Agreement. Under the agreement BDM obtains remuneration from GPW. All materials prepared by BDM within the framework of co-operation are available at https://www.bdm.pl/program-wsparcia-pokrycia-analitycznego-gpw

#### The report has been prepared and made available for distribution by BDM.

GPW shall be a copyright holder to this report from the date of its publication. The report can be published and made available without limitation by GPW through any mass communication media as decided by GPW.

This report does not constitute an investment, legal, accounting advice or any other, and BDM shall not be responsible for damages arising from or connected with the use of the data presented in the report or the use of any elements of the report by recipients. The report or any copy of it cannot be disseminated, directly or indirectly, in the United States, Canada, Australia or citizens or residents of a state where its distribution can restricted by law, which does not limit the possibility of publishing the report on internet websites of the Issuer, BDM or GPW. Persons who disseminate this document should be aware of the necessity to comply with such restrictions. The document can be intended for professional or institutional customers of BDM as well as for other BDM qualified customers entitled to receive general recommendations based on agreements for

brokerage services. This report can also reach other entities through media distribution channels based on a decision of the manager of the analysis department. The fact that a recipient has obtained this report does not mean that he shall be treated as a BDM customer. The compilation cannot be published or copied without a prior written consent of BDM. Persons who will receive this report and who are not professional customers or qualified investors should consult an independent financial advisor before making any investment decision based on this

analysis in order to obtain any necessary and crucial explanations concerning the contents of this analysis. To prepare this analytical report BDM has not considered individual needs or situations of customers. BDM is not obliged to guarantee that a financial instrument or financial instruments covered by this

report are appropriate for a given investor. Opinions of an analyst and any recommendations included in this report neither constitute an investment, legal, accounting or tax advice or a statement that any investment strategy is adequate or appropriate because of individual circumstances concerning the customer, nor constitute personal recommendation.

The analysis is for information purposes only and does not constitute an advertisement or an offer or an invitation to subscribe or purchase financial instruments

An investor should be aware that each investment decision in the capital market is subject to numerous risks that finally can result in a financial loss suffered by him. The return rate on individual investments can fluctuate depending on various factors beyond the control of the investor. Therefore, a customer who makes a single investment decision should not only check currency and correctness of individual assumptions made by the analyst in the report but also to have an independent assessment and own analysis (also based on scenarios other than the ones presented in the report) taking into consideration the level of acceptable risk. When deciding on activity on the capital market the Investor should take into consideration the fact that the investment portfolio structure (diversification of investment through possessing more than one financial instrument) can reduce risk exposure to an individual instrument bringing a negative rate of return in a given period. At the same time, however, it can lead to limitation of a positive rate of return the investor could achieve in the case of a single financial instrument in a given time period. The investor should be aware that the investment portfolio structure and any

investment strategy for the stock market do not guarantee the achievement of a positive rate of return and do not protect him against final loss. For the first time this report has been made available to the public on 31.05.2024 (14:30 CEST). Date of preparing the report is the date of making it accessible. Before the recommendation was made accessible, information included in it had been confidential.

The prices of the financial instruments listed in the document have been taken from the real-time pricing as provided by Bloomberg. Data concerning financial instrument prices used in the report could be loaded to 24 hours before the moment of completing the report.

Detailed list of all analytical reports (recommendations) published by BDM during the last 12 months is included in a cyclical "Monthly Report".

In the opinion of BDM this report has been prepared observing principles of methodological correctness and objectivity on the basis of sources available to the public which BDM considers reliable. The sources of information used in recommendation are all data related to financial instruments concerned and available to an analyst, including current and periodic reports of the company, current and periodic reports of entities used for comparative valuation, business reports, press releases and other. However, BDM S.A., in no case, guarantees the accuracy and completeness of this report, in particular should sources on the basis of which the report was prepared prove to be inaccurate, incomplete or not fully consistent with the facts. The forecasts presented in the report are solely based on the analysis made by BDM without consultations with companies or other entities and are based on a number of assumptions which could prove to be wrong in the future. BDM does not guarantee that the presented forecasts will prove right

Recommendations made by BDM are binding for 12 months from the issue date or until the target level is reached, unless they are updated during this period of time

Any opinions, forecasts or estimates made in the report are merely an expression of analyst assessment as of the day of preparation of the report and at any moment they can be changed without notice. BDM does not guarantee that the opinions or assumptions made by an analyst/analysts and included in this report are compatible with other analysis prepared by BDM. BDM updates issued recommendations depending on the market situation and analyst assessment, and the frequency of such updates is not defined.

According to BDM this report has been made with due diligence and reliability. However, BDM shall not be held liable for any damages incurred as a result of decisions made on the basis of information included in this report

The report was not transferred to the issuer prior to its publication.

An analyst (analysts) preparing this document receives a fixed remuneration and the BDM Management Board has the right to grant them additional remuneration. Additional remuneration may indirectly depend on the results of other services offered by BDM, including investment banking services, but it shall not depend directly on financial results resulting from other services, including financial banking, which have been or could have been reached by BDM.

The investor should assume that BDM employees or proxies or shareholders may hold long or short positions in the issuer's shares or other financial instruments related to the issuer's shares; this particularly concerns the situation of holding not more than 5% of the capital, and they may also carry out transactions on them as proxies

Each of the above-mentioned persons could carry out transaction relating to the financial instruments concerned prior to this publication. At the same time, however, the instruments concerned are entered in the restrictive list for employees of the Analysis Department immediately at the start of work on the report.

We have not identified significant conflicts of interest between BDM and persons associated with BDM and the financial instru principles defined in the "Policy of management of conflicts of interest at the BDM S.A.". We point out that as for 31.05.2024: cial instrument issuer. If a conflict of interest arises BDM shall manage it by applying the

- BDM states and assures that BDM is involved financially in financial instruments of the Issuer.
- BDM is not a holder of net long or short positions exceeding the threshold of 0,5 % of the total issued share capital of the issuer,
- The person that participated in preparing recommendation is not a holder of net long or short positions exceeding the threshold of 0,5 % of the total issued share capital of the issuer, •
- The issuer does not hold shares exceeding 5 % of the BDM issued share capital,

BDM is not a market maker or liquidity provider in the financial instruments of the issuer, BDM has not been lead manager or co-lead manager over the previous 12 months of any publicly disclosed offer of financial instruments of the issuer;

- BDM is not a party to an agreement with the issuer relating to the provision of investment banking services pursuant to art. 69 §2 and 4 of the Act on Trading in Financial Instruments dated 25th July 2005
- BOM is not a party to an agreement with the issuer relating to the provision of investment banking services pursuant to section A and B od Annex I to the Directive 2014/65/EU of the European Parliament and of the Council (hereinafter the Directive 2014/65/EU), •
- BDM is not a party to an agreement with the issuer relating to the production of the recommendation, There is other significant financial interest that BDM or its related affiliates have in relation to the issuer of financial instruments'
- There are no significant connections between BDM or its related affiliates and the issuer of financial instruments, The person affiliated with BDM who was involved in the preparation of recommendations did not receive or purchase the shares of the issuer, to whom the recommendation relates directly or indirectly, prior to public offering of such shares,
- The person affiliated with BDM who was involved in the preparation of recommendations declares that they respect internal regulations and are subject to organizational and technical solutions and
- information barriers established by BDM to eliminate any conflicts of interest concerning recommendations and to avoid them, The person affiliated with BDM who was involved in the preparation of recommendations was not rewarded in any form by the issuer, to whom the recommendation relates directly or indirectly, or was not directly connected with any possible transactions concerning services defined in art. 69 §2 and 4 of the Act on Trading in Financial Instruments dated 25<sup>th</sup> July 2005.

According to the best knowledge of the party recommending upon the publication of the report there are no other connections between BDM and the company described in this report that the party preparing this report would know of. However, the investor should be aware that the list disclosing conflicts of interest is long and that in the future there may occur situations leading to conflicts of interest which have not been identified or disclosed at the moment of publication of the report concerned. Especially, the investor should assume that BDM may submit an offer for services to a company or other companies mentioned in this report.

BDM is a party to the "ANALYTICAL REPORT PREPARATION AGREEMENT" concluded with the WSE. BDM is subject to supervision by the Polish Financial Supervision Commission

This document is a summary of a full version of the report prepared in Polish. In case of any disputes the Polish version shall prevail