# The report was prepared by Dom Maklerski BDM at the request of the WSE as part of the Exchange's Analytical Coverage Support Programme

			2020	2021	2022F	2023F
Price [PLN]	15,2	P/E	27,3	21,7	6,4	6,5
MC [mln PLN]	95,0	EV/EBITDA	24,9	19,3	6,6	5,5
		EV/EBIT	25,0	19,3	7,1	6,0
		P/BV	7,3	6,1	3,2	2,4

# Last recommendation BDM: BUY with target price 24,1 PLN/share (2021/08/20) LINK

# Q4'21 results [min PLN]

	Q4'20	Q4'21	zmiana r/r	Q4'21F BDM	dev.
Sales	4,8	3,2	-32,7%	3,6	-9,6%
Gross profit	2,3	1,8	-20,1%	1,8	0,7%
Other op.income/expenses	0,1	0,0	-100,0%	0,0	-
EBITDA	2,3	1,8	-18,4%	1,8	0,6%
EBIT	2,3	1,8	-18,7%	1,8	0,7%
Financial inome/expense, net	0,1	0,0	-122,3%	0,0	-
Profit before tax	2,4	1,8	-23,5%	1,8	-0,7%
Net profit	2,4	2,2	-8,7%	1,6	33,0%
Gross margin	47,7%	56,6%		50,9%	
EBITDA margin	46,9%	56,9%		51,1%	
EBIT margin	46,8%	56,6%		50,9%	
Net margin	49,7%	67,3%		45,8%	

Source: BDM S.A., company

- In 4Q'21 the company generated revenues of PLN 3,2 million (-32,7% y/y), of which PLN 2,9 million was revenues from the sale of products (-35,8% y/y),and the remaining PLN 0,3 million is a change in the balance of products (+ 115,9% y/y). There were several debuts in the period in question ("Gardenia" Steam, "Preventive Strike" PS4 / 5, a series of three games "Saboteur!" For Android mobile devices and "Train Mechanic Simulator" VR for Oculus Rift devices), however as previously forecasted, we did not expect a significant contribution to the results. In the whole of 2021, the company generated PLN 11,1 million in revenues (+ 15,4% y/y), of which over 81% were revenues from the sale of products (PLN 9,0 million, -14,5% y/y), the rest was due to the change in the balance of products (PLN 2,1 million, vs PLN -1,0 million in 2020).
- In the last quarter, the company generated PLN 1,8 million EBITDA (-18,4% y/y). As usual, the highest cost is related to the production of games, hence the costs of external services amounted to PLN 0,7 million (-60,7% y/y), and salaries increased by 9,8% y/y to PLN 0,7 million. In the whole of 2021, the company generated EBITDA of PLN 4,6 million (+ 42,2% y/y). In the year under review, external services decreased by 16,5% to PLN 3,6 million, while payroll costs increased by 79,3% y/y to PLN 2,6 million.
- In 4Q'21 at the level of net profit n.j. the company generated PLN 2,2m (-8,7% y/y). Throughout the year, this result amounted to PLN 4,4 million (+ 32,1% y/y).
- "Gardenia" the company is currently completing the necessary corrections and tests necessary to release the full version of the game for PS4 and PS5 consoles, followed by premieres on the following consoles: Nintendo Switch and Xbox One.
- The "Preventive Strike" game ported to PS4 / 5 consoles covered all production and marketing costs on the very first day and is currently increasing
  sales profits every day. Soon, this title is also planned to be released on Xbox One consoles.
- Subsidiaries of MobileFabric S.A. and VRFabric S.A. launched 4 more titles for sale. They were Saboteur I. Saboteur II: Avenging Angel, Saboteur SiO released by MobileFabric for Android mobile devices, and Train Mechanic Simulator VR released by VRFabric for Oculus Rift virtual reality goggles on the Steam store. Both companies are planning to release the above games on other platforms soon and are preparing further premieres, expanding their publishing portfolios ahead of the planned debuts of both subsidiaries on the New Connect exchange planned for this year.
- In both subsidiaries, at the beginning of February 2022, two successful share issues were carried out. Series D shares in MobileFabric S.A. were acquired by shareholders for over PLN 2,4 million. Series C shares in VRFabric S.A. were acquired by shareholders for over PLN 2,6 million.
- This year, the company plans to start the construction of a Research and Development Center with a total budget of PLN 25 million, for which it
  received funding from the Ministry of Development. For this purpose, the company signed a letter of intent to purchase two plots of land for the
  construction of the Center in Katowice. The purchase of a plot of land along with all building permits will trigger the financing of the project and
  co-financing. After completing the construction of the Research and Development Center, the implementation of Research and Development
  Agendas will begin there, for which the company intends to obtain further grants for research and development, both in cooperation with
  domestic and foreign institutions.
- In December '21, the company submitted the Prospectus to the PFSA in connection with the process of transferring the stock quotes to the main market of the WSE, is after the first round of questions from the Commission and the company is currently waiting for a decision on the approval of the Prospectus by the Polish Financial Supervision Authority.
- At the end of Q4'21, the company had PLN 10,1m in cash and cash equivalents (+ 22,8% y/y, + 13,8% q/q).
- The level of inventories at the end of December '21 amounted to PLN 3,1 million (+ PLN 0,3 million q/q, + PLN 2,1 million y/y).
- In the period under review, net cash flows from operating activities amounted to PLN -0,8 million (in the entire year 2021 they amounted to PLN -2,2 million vs PLN +4,5 million in 2020), and cash flows from PLN 2,0 million from financial activities (capital increase).

This report has been prepared in compliance with Regulation (EU) No. 596/2014 of the European Parliament and of the Council of 16 April 2014 (on market abuse), Commission Delegated Regulation (EU) 2016/958 and Commission Delegated Regulation (EU) 2017/565. Detailed contents of legal notes is located on the last page of this report. The report has been prepared and made available for distribution by BDM. GPW shall be a copyright holder to this report from the date of its publication. The report can be published and made available without limitation by GPW through any mass communication media as decided by GPW. This document is a summary of a full version of the report prepared in Polish. In case of any disputes the Polish version shall prevail.



# ANALYST COMMENT – SIMFABRIC O4'21 RESULTS

2022/02/14, 11:35 CEST

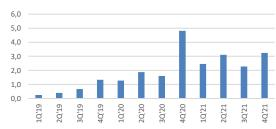
- At the end of December '21, the SimFabric team consists of a total of 70 people, ie: 1 person employed under an employment contract and 4 persons employed under specific contracts, the rest on the basis of b2b contracts. MobileFabric S.A. companies and VRFabric S.A. they employ four people on the basis of a specific contract.
- The group includes 16 development teams, consisting of 2 people and a team of 10 dealing with porting games to consoles, mobile devices and virtual reality devices, a team of animators and 3D graphic designers of 20 people and an 8-person R&D team.

Results Q [mln PLN]	1Q'19	2Q'19	3Q'19	4Q'19	1Q'20	2Q'20	3Q'20	4Q'20	1Q'21	2Q'21	3Q'21	4Q'21	2018	2019	2020	2021
Sales	0,2	0,4	0,7	1,3	1,3	1,9	1,6	4,8	2,5	3,1	2,3	3,2	0,8	2,7	9,6	11,1
Gross profit	0,0	0,1	0,1	0,3	0,2	0,2	0,8	2,3	1,2	1,6	0,6	1,8	0,1	0,5	3,3	5,3
Other op.income/expenses	0,0	0,0	0,0	0,0	0,0	0,0	0,0	0,1	0,0	0,0	0,0	0,0	0,0	0,0	0,0	0,0
EBITDA	0,0	0,1	0,1	0,3	0,2	0,2	0,8	2,3	1,2	1,0	0,6	1,8	0,1	0,5	3,3	4,6
EBIT	0,0	0,1	0,1	0,3	0,2	0,2	0,8	2,3	1,2	0,9	0,6	1,8	0,0	0,5	3,3	4,6
Profit before tax	0,0	0,1	0,1	0,3	0,2	0,2	0,8	2,4	1,2	0,8	0,7	1,8	0,0	0,5	3,3	4,6
Net profit	0,0	0,1	0,1	0,3	0,2	0,1	0,7	2,4	1,1	0,5	0,6	2,2	0,0	0,4	3,3	4,4
Sales change y/y	-	-	-	-	423,0%	372,1%	137,8%	261,7%	92,4%	64,7%	41,5%	-32,7%	-	218,3%	262,0%	15,4%
Net profit change y/y	-	-	-	-	743,7%	84,1%	820,3%	744,3%	533,5%	287,0%	-10,5%	-8,7%	-	3351,3%	637,4%	32,1%
Gross margin	6,1%	20,9%	15,7%	23,4%	15,7%	11,9%	49,4%	47,7%	49,2%	51,3%	28,0%	56,6%	6,1%	19,5%	36,2%	47,6%
EBITDA margin	10,3%	20,8%	15,8%	23,5%	15,8%	11,5%	49,6%	46,9%	49,3%	30,9%	27,9%	56,9%	6,3%	19,9%	36,8%	42,0%
EBIT margin	10,2%	20,8%	15,7%	23,4%	15,7%	11,4%	49,4%	46,8%	49,2%	30,6%	28,0%	56,6%	5,0%	19,8%	36,7%	41,8%
Net margin	8,6%	18,1%	10,7%	21,3%	13,9%	7,0%	41,5%	49,7%	45,9%	16,5%	26,2%	67,3%	1,6%	16,9%	36,8%	39,5%

Źródło: BDM S.A., company

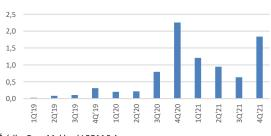
BDM Comment: SimFabric's results are in line with our earlier estimates and are close to our expectations, therefore we perceive them neutrally. In Q4'21, the company generated revenues of PLN 3,2m (-32,7% y/y), of which PLN 2,9m was revenue from the sale of products (-35,8% y/y), and the remaining PLN 0,3 million is a change in the state of products (+ 115,9% y/y). There were several debuts in the period in question ("Gardenia" - Steam, "Preventive Strike" - PS4 / 5, a series of three games "Saboteur!" For Android mobile devices and "Train Mechanic Simulator" VR for Oculus Rift devices), however as previously forecasted, we did not expect a significant contribution to the results. In the whole of 2021, the company generated PLN 11,1 million in revenues (+ 15,4% y/y), of which over 81% were revenues from the sale of products (PLN 9,0 million, -14,5% y/y) The rest was due to the change in the balance of products (PLN 2,1m, vs PLN -1,0m in 2020). As usual, the highest costs were related to the production of games, hence the costs of external services amounted to PLN 0,7 million (-60,7% y/y), and salaries increased y/y by 9,8% to PLN 0,7 million. In the year under review, external services decreased by 16,5% to PLN 3,6 million, while payroll costs increased by 79,3% y/y to PLN 2,6 million. In the last quarter, SIM generated PLN 1,8 million EBITDA (-18,4% y/y), while in the perspective of the entire 2021, this result reached PLN 4,6 million EBITDA (+ 42,2% y/y). In 4Q'21 at the level of net profit n.j. the company generated PLN 2,2m (-8,7% y/y). In the whole of 2021, this result amounted to PLN 4,4 million (+ 32,1% y/y). At the end of December '21, the company had PLN 10,1m in cash and cash equivalents (+ 22,8% y/y, + 13,8% q/q). It is worth recalling that in Q3'21, the first dividend in the company's history for 2020 was paid out in the amount of PLN 1,5 million. SimFabric is currently completing the necessary corrections and tests necessary to release the full version of "Gardenia" on PS4 / 5 consoles, followed by premieres for Nintendo Switch and Xbox One consoles. In December '21, the company submitted its Prospectus to the PFSA in connection with the process of transferring the listing of shares to the main market of the WSE, is already after the first round of questions from the Commission and currently the company is waiting for a decision on the approval of the Prospectus by the Polish Financial Supervision Authority.





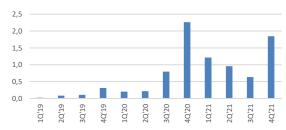
Źródło: Dom Maklerski BDM S.A., company

EBIT [min PLN]



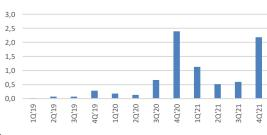
Źródło: Dom Maklerski BDM S.A., company

EBITDA [mln PLN]



Źródło: Dom Maklerski BDM S.A., company

Net profit [mln PLN]



Źródło: Dom Maklerski BDM S.A., company



# ANALYST COMMENT - SIMFABRIC O4'21 RESULTS 2022/02/14, 11:35 CEST

## **RESEARCH DEPARTMENT:**

# Krystian Brymora

Director tel. (+48) 501 238 443 e-mail: krvstian.brvmora@bdm.pl strategy, chemicals, industry, energy

# Krzysztof Tkocz

Analyst tel. (+48) 516 086 705 e-mail: krzysztof.tkocz@bdm.pl Gaming

# Anna Madziar

Junior analyst tel. (+48) 666 073 972 e-mail: anna.madziar@bdm.pl

### Kajetan Sroczyński

Junior analyst tel. (+48) 668 516 977 e-mail: kajetan.sroczynski@bdm.pl

### Explanations of terminology:

EBIT - earnings before interest and tax EBITDA - earnings before interest, taxes, depreciation, and amortization Net debt - interest bearing debt minus cash and equivalents WACC - weighted average cost of capital CAGR - cumulative average annual growth EPS - earnings per share DPS - dividend per share CEPS - net profit plus depreciation per share EV - market capitalization plus interest bearing debt minus cash and equivalents EV/S - market capitalization / sales EV/EBITDA - EV / sales P/EBIT - market capitalization / EBIT MC/S — market capitalization / sales P/E — market capitalization / net profit P/BV — market capitalization / book value P/CE - market capitalization / net profit plus depreciation ROE – net profit / equity ROA - net income / assets Gross margin - gross profit on sales / sales EBITDA margin – EBITDA / sales EBIT margin – EBIT / sales Net margin – net profit / sales

#### Ratings and price targets history: price target previous previous target report date rating report date price WIG rating price . (hour) 24,1 20.08.2021\* 07:00 CEST 20,2 68 036 Buy

#### Explanation of ratings:

Buy – we believe that the security will reach the target price in the recommended period, which significantly exceeds the current market price (at least + 15%);

Accumulate - we believe that the security will reach the target price in the recommended period, which exceeds the current market price (in the range of +5 to + 14.99%);

Hold – we believe that a security in the recommended period will fluctuate around the target price, which is close to the current market price (in the range from -4.99% to + 4.99%);

Reduce - we believe that the security will reach the target price in the recommended period, which is lower than the market price (range of decline from 5% to 14.99%);

Sell – we believe that a security in the recommended period will reach the target price, which is significantly lower than the market price (suggested erosion of the value exceeds 15%).

Target price - the theoretical price which, in our opinion, should reach a security in the recommended period; This price is the result of the company's value (eg based on DCF, comparative and other valuations), market conditions and the industry as well as other factors subjectively considered by the analyst.

Recommendations made by BDM are binding for 12 months from the issue date or until the target level is reached, unless they are updated during this period of time.

	number	%	number	%
Buy	1	100%	0	0%
Accumulate	0	0%	0	0%
Hold	0	0%	0	0%
Reduce	0	0%	0	0%
Sell	0	0%	0	0%

, distribution of BDM's recommendations for the companies which BDM has supplied with investment banking services within the last 12 months

detailed list of all analytical reports (recommendations) published by BDM during the last 12 months and information on the numbers of issuers to which BDM has supplied services of investment firms set out in Sections A and B of Annex I to Directive 2014/65/EU is included in a cyclical "Monthly Report" or at www.bdm.pl

## INSTITUTIONAL SALES DEPARTMENT:

Leszek Mackiewicz Director tel. (022) 62-20-848 e-mail: leszek.mackiewicz@bdm.pl

Tomasz Ilczyszyn tel. (022) 62-20-854 e-mail: tomasz.ilczyszyn@bdm.pl

Maciej Fink-Finowicki tel. (022) 62-20-855 e-mail: maciej.fink-finowicki@bdm.pl

## Piotr Komorowski

tel. (022) 62-20-851

e-mail: piotr.komorowski@bdm.pl

Distribution of BDM's recommendations in

01'22\*:

\* The report was prepared by Dom Maklerski BDM at the request of the WSE as part of the Exchange's Analytical Support Program



# ANALYST COMMENT – SIMFABRIC O4'21 RESULTS

2022/02/14, 11:35 CEST

#### A Legal note:s

This report (hereinafter also referred to as an analysis, a document) has been prepared in compliance with Regulation (EU) No. 596/2014 of the European Parliament and of the Council of 16 April 2014 (on

This report (internative also reteried to a an analysis, a document) has been prepared in compliance with regulation (EU) 017/565. The report constitutes an investment research within the meaning of art. 36 §1 of Commission Delegated Regulation (EU) 2017/565. The report has been prepared by Dom Maklerski BDM S.A. (hreinafter BDM S.A.) within the texchange Analytical Coverage Support Programme (<u>https://www.gpw.pl/gpwpa</u>). BDM S.A. is a party to the "Agreement on the provision of analytical report services" concluded with the Warsaw Stock Exchange Company ("GPW"), on the basis of which BDM provides services of analytical coverage of the Issuer for the term of the Agreement. Under the agreement BDM obtains remuneration from GPW. All materials prepared by BDM within the framework of co-operation are available at https://www.bdm.pl/program-wsparcia-pokrycia-analitycznego-gpw

The report has been prepared and made available for distribution by BDM.

GPW shall be a copyright holder to this report from the date of its publication. The report can be published and made available without limitation by GPW through any mass communication media as decided by GPW. This report does not constitute an investment, legal, accounting advice or any other, and BDM shall not be responsible for damages arising from or connected with the use of the data presented in the

report or the use of any elements of the report by recipients. The report or any copy of it cannot be disseminated, directly or indirectly, in the United States, Canada, Australia or Japan, or transmitted to citizens or residents of a state where its distribution can restricted by law, which does not limit the possibility of publishing the report on internet websites of the Issuer, BDM or GPW. Persons who disseminate this document should be aware of the necessity to comply with such restrictions.

The document can be intended for professional or institutional customers of BDM as well as for other BDM qualified customers entitled to receive general recommendations based on agreements for brokerage services. This report can also reach other entities through media distribution channels based on a decision of the manager of the analysis department. The fact that a recipient has obtained this report does not mean that he shall be treated as a BDM customer. The compilation cannot be published or copied without a prior written consent of BDM.

Persons who will receive this report and who are not professional customers or qualified investors should consult an independent financial advisor before making any investment decision based on this analysis in order to obtain any necessary and crucial explanations concerning the contents of this analysis.

To prepare this analytical report BDM has not considered individual needs or situations of customers. BDM is not obliged to guarantee that a financial instrument or financial instruments covered by this report are appropriate for a given investor.

Opinions of an analyst and any recommendations included in this report neither constitute an investment, legal, accounting or tax advice or a statement that any investment strategy is adequate or appropriate because of individual circumstances concerning the customer, nor constitute personal recommendation. The analysis is for information purposes only and does not constitute an advertisement or an offer or an invitation to subscribe or purchase financial instruments.

An investor should be aware that each investment decision in the capital market is subject to numerous risks that finally can result in a financial loss suffered by him. The return rate on individual investments can fluctuate depending on various factors beyond the control of the investor. Therefore, a customer who makes a single investment decision should not only check currency and correctness of individual assumptions made by the analyst in the report but also to have an independent assessment and own analysis (also based on scenarios other than the ones presented in the report) taking into consideration the level of acceptable risk. When deciding on activity on the capital market the Investor should take into consideration the fact that the investment portfolio structure (diversification of investment through possessing more than one financial instrument) can reduce risk exposure to an individual instrument bringing a negative rate of return in a given period. At the same time, however, it can lead to limitation of a positive rate of return the investor could achieve in the case of a single financial instrument in a given time period. The investor should be aware that the investment portfolio structure and any investment strategy for the stock market do not guarantee the achievement of a positive rate of return and do not protect him against final loss. For the first time this report has been made available to the public on 14.02.2022 (11:35 CEST). Date of preparing the report is the date of making it accessible. Before the recommendation was made

accessible, information included in it had been confidential. The prices of the financial instruments listed in the document have been taken from the real-time pricing as provided by Bloomberg. Data concerning financial instrument prices used in the report could be loaded to 24 hours before the moment of completing the report.

Detailed list of all analytical reports (recommendations) published by BDM during the last 12 months is included in a cyclical "Monthly Report".

In the opinion of BDM this report has been prepared observing principles of methodological correctness and objectivity on the basis of sources available to the public which BDM considers reliable. The sources of information used in recommendation are all data related to financial instruments concerned and available to an analyst, including current and periodic reports of the company, current and periodic reports of entities used for comparative valuation, business reports, press releases and other. However, BDM S.A., in no case, guarantees the accuracy and completeness of this report, in particular should sources on the basis of which the report was prepared prove to be inaccurate, incomplete or not fully consistent with the facts. The forecasts presented in the report are solely based on the analysis made by BDM without consultations with companies or other entities and are based on a number of assumptions which could prove to be wrong in the future. BDM does not guarantee that the presented forecasts will prove right.

Recommendations made by BDM are binding for 12 months from the issue date or until the target level is reached, unless they are updated during this period of time

Any opinions, forecasts or estimates made in the report are merely an expression of analyst assessment as of the day of preparation of the report and at any moment they can be changed without notice. BDM does not guarantee that the opinions or assumptions made by an analyst/analysts and included in this report are compatible with other analysis prepared by BDM. BDM updates issued According to BDM this report has been made with due diligence and reliability. However, BDM shall not be held liable for any damages incurred as a result of decisions made on the basis of information

included in this report.

The report was not transferred to the issuer prior to its publication.

An analyst (analysts) preparing this document receives a fixed remuneration and the BDM Management Board has the right to grant them additional remuneration. Additional remuneration may indirectly depend on the results of other services offered by BDM, including investment banking services, but it shall not depend directly on financial results resulting from other services, including financial banking, which have been or could have been reached by BDM.

The investor should assume that BDM employees or proxies or shareholders may hold long or short positions in the issuer's shares or other financial instruments related to the issuer's shares; this particularly concerns the situation of holding not more than 5% of the capital, and they may also carry out transactions on them as proxies. Each of the above-mentioned persons could carry out transaction relating to the financial instruments concerned prior to this publication. At the same time, however, the instruments concerned are entered

in the restrictive list for employees of the Analysis Department immediately at the start of work on the report.

We have not identified significant conflicts of interest between BDM and persons associated with BDM and the financial instrument issuer. If a conflict of interest arises BDM shall manage it by applying the principles defined in the "Policy of management of conflicts of interest at the BDM S.A.". We point out that as for 14.02.2022:
 BDM states and assures that BDM is involved financially in financial instruments of the Issuer.

- BDM is not a holder of net long or short positions exceeding the threshold of 0,5 % of the total issued share capital of the issuer, The person that participated in preparing recommendation is not a holder of net long or short positions exceeding the threshold of 0,5 % of the total issued share capital of the issuer,
- The issuer does not hold shares exceeding 5 % of the BDM issued share capital,
- BDM is a market maker or liquidity provider in the financial instruments of the issuer •
- BDM has not been lead manager or co-lead manager over the previous 12 months of any publicly disclosed offer of financial instruments of the issuer, BDM is not a party to an agreement with the issuer relating to the provision of investment banking services pursuant to art. 69 §2 and 4 of the Act on Trading in Financial Instruments dated 25th July •
- 2005
- BDM is not a party to an agreement with the issuer relating to the provision of investment banking services pursuant to section A and B od Annex I to the Directive 2014/65/EU of the European Parliament and of the Council (hereinafter the Directive 2014/65/EU), BDM is no a party to an agreement with the issuer relating to the production of the recommendation,

- There is no other significant financial interest that BDM or its related affiliates have in relation to the issuer of financial instruments \* There are no significant connections between BDM or its related affiliates and the issuer of financial instruments,
- The person affiliated with BDM who was involved in the preparation of recommendations did not receive or purchase the shares of the issuer, to whom the recommendation relates directly or indirectly, prior to public offering of such shares,
- The person affiliated with BDM who was involved in the preparation of recommendations declares that they respect internal regulations and are subject to organizational and technical solutions and information barriers established by BDM to eliminate any conflicts of interest concerning recommendations and to avoid them,
- The person affiliated with BDM who was involved in the preparation of recommendations was not rewarded in any form by the issuer, to whom the recommendation relates directly or indirectly, or was not directly connected with any possible transactions concerning services defined in art. 69 §2 and 4 of the Act on Trading in Financial Instruments dated 25th July 2005

According to the best knowledge of the party recommending upon the publication of the report there are no other connections between BDM and the company described in this report that the party preparing this report would know of. However, the investor should be aware that the list disclosing conflicts of interest is long and that in the future there may occur situations leading to conflicts of interest which have not been identified or disclosed at the moment of publication of the report concerned. Especially, the investor should assume that BDM may submit an offer for services to a company or other companies mentioned in this report.

BDM is a party to the "ANALYTICAL REPORT PREPARATION AGREEMENT" concluded with the WSE. BDM is subject to supervision by the Polish Financial Supervision Commission

This document is a summary of a full version of the report prepared in Polish. In case of any disputes the Polish version shall prevail